



PO Box 140021, Grand Rapids, MI 49514 **p** (616) 717-0656 **e** info@nativedgeco.com

NATIVE LANDSCAPE DESIGN

OTTAWA COUNTY DEPT. OF STRATEGIC IMPACT

PREPARED FOR:

Ottawa County 12220 Fillmore St, West Olive, MI 49460

| # | DATE | ISSUE / REVISION |
|--------|-------------------|---|
| 1 2 | 3/31/23 5/5/23 | Concept Development Schematic Design |
| _ | | |
| | | |
| | | |
| | | |

| DATE: 7/21 | /23 | | | | | | |
|---------------------|---|--|--|--|--|--|--|
| PROJECT No | .: NE23703 | | | | | | |
| ISSUE / REVISION: 2 | | | | | | | |
| SCALE: | SCALE: 1"=50' (1"=100' @ ¹ / ₂ SCALE) | | | | | | |
| SHEET TITLE | | | | | | | |
| SHEET HILE | - | | | | | | |
| | - rall Site Plan | | | | | | |
| | | | | | | | |



PROPOSED SITE FEATURES KEY

| 1 | LOW-PROFILE SHOWY PERENNIAL GARDEN |
|------------------|------------------------------------|
| 2 | BLOCK PLANTING 'COTTAGE GARDEN' |
| 3 | SHADE/PART SHADE SHOWY GARDEN |
| 4 | PART SHADE ECONOMY GARDEN |
| 5 | GRASS-FOCUSED PRAIRIE GARDEN |
| + + 6 + + | DUNE GARDEN |
| 7 | EXISTING GARDEN SUPP. PLANTING |

| 8 | BUTTE |
|----|-------|
| 9 | PRAIR |
| 10 | ECO G |
| 11 | TURF |
| 12 | PROP |

FILLMORE STREET ENTRY BEDS

7

ERFLY GARDEN

RIE RESTORATION (SEED)

GRASS INSTALLATION (SEED)

GRASS GATHERING AREAS

POSED TREES AND SHRUBS



PO Box 140021, Grand Rapids, MI 49514 p (616) 717-0656 e info@nativedgeco.com

NATIVE LANDSCAPE DESIGN

OTTAWA COUNTY DEPT. OF STRATEGIC IMPACT

PREPARED FOR: Ottawa County 12220 Fillmore St, West Olive, MI 49460

DATE ISSUE / REVISION 1 3/31/23 Concept Development 2 5/5/23 Schematic Design

SEAL

DATE: 7/21/23 PROJECT No.: NE23703 ISSUE / REVISION: 2 SCALE: 1"=20' (1"=40' @ ¹/₂ SCALE)

SHEET TITLE

SHEET

Fillmore 'Outdoor Showroom'

C2

SHEET No.

2 OF 9

KEY #1 LOW-PROFILE SHOWY PERENNIAL GARDEN

This garden area will be located in the existing garden beds of the Ottawa County Sheriff's Office memorial. The vegetation in this area will grow no more than 30" tall and will focus on flowering plants and season-long visual interest.

| Qty | Scientific Name | Common Name | Spacing | Grouping | Condition |
|--------|-------------------------------|------------------------|---------|----------|-----------|
| FORBS | | | | | |
| | Asclepias tuberosa | Butterfly Weed | 10" | 3-7 | Plug |
| | Baptisia bracteata | Cream Wild Indigo | 24" | 1-3 | Plug |
| | Campanula rotundifolia | Harebell | 8" | 3-7 | Plug |
| | Coreopsis lanceolata | Sand Tickseed | 12" | 3-7 | Plug |
| | Dalea purpurea | Purple Prairie Clover | 10" | 5-9 | Plug |
| | Echinacea pallida | Pale Purple Coneflower | 10" | 7-13 | Plug |
| | Lupinus perennis | Wild Lupine | 12" | 5-9 | Plug |
| | Phlox pilosa | Prairie Phlox | 12" | 7-11 | Plug |
| | Ruellia humilis | Wild Petunia | 12" | 5-9 | Plug |
| | Symphyotrichum oolentangiense | Sky Blue Aster | 12" | 3-7 | Plug |
| GRAMIN | NOIDES | | · | | |
| | Eragrostis spectabilis | Purple Love Grass | 10" | 5-9 | Plug |
| | Sporobolus heterolepis | Prairie Dropseed | 12" | 3-11 | Plug |



KEY #2 BLOCK PLANTING 'COTTAGE' GARDEN

This garden area will use repeating masses of native perennials to mimic a 'traditional' landscape and present an orderly, yet dynamic, natural landscaping option. Masses of individual plants, or specific groups of plants, will be repeated to reinforce intentionality and create rhythm and harmony.

| - | | CK PLANTING 'COTTAGE' G | | 1 | 1 |
|-------|-------------------------------|-------------------------|---------|----------|-----------|
| Qty | Scientific Name | Common Name | Spacing | Grouping | Condition |
| FORBS | | | | | |
| | Agastache foeniculum | Anise Hyssop | 12" | 5-9 | Plug |
| | Asclepias tuberosa | Butterfly Weed | 10" | 3-7 | Plug |
| | Baptisia australis | Blue Wild Indigo | 24" | 1-3 | Plug |
| | Baptisia bracteata | Cream Wild Indigo | 24" | 1-3 | Plug |
| | Coreopsis lanceolata | Sand Tickseed | 12" | 3-7 | Plug |
| | Echinacea purpurea | Purple Coneflower | 12" | 5-11 | Plug |
| | Liatris aspera | Rough Blazing Star | 10" | 5-9 | Plug |
| | Lupinus perennis | Wild Lupine | 12" | 5-9 | Plug |
| | Monarda punctata | Dotted Horsemint | 12" | 5-10 | Plug |
| | Monarda fistulosa | Wild Bergamot | 12" | 5-11 | Plug |
| | Penstemon digitalis | Foxglove Beardtongue | 10" | 5-9 | Plug |
| | Phlox pilosa | Prairie Phlox | 12" | 7-11 | Plug |
| | Pycnanthemum virginianum | Mountain Mint | 12" | 5-9 | Plug |
| | Solidago rigida | Stiff Goldenrod | 12" | 7-11 | Plug |
| | Symphyotrichum oolentangiense | Sky Blue Aster | 12" | 3-7 | Plug |
| GRAMI | NOIDES | | | | |
| | Eragrostis spectabilis | Purple Love Grass | 10" | 5-9 | Plug |
| | Schizachyrium scoparium | Little Bluestem | 12" | 5-11 | Plug |
| | Sporobolus heterolepis | Prairie Dropseed | 12" | 3-11 | Plug |



KEY #3 SHADE / PART SHADE SHOWY GARDEN

Qt FO

This garden area will feature showy shade garden plantings, installed in a block-style planting similar to traditional landscaping. This garden will show many different species options which will work in part-shade.

| | KEY #3 - SHADE/PART SHADE SHOWY GARDEN | | | | | | |
|------|--|-----------------|---------|----------|-----------|--|--|
| ty | Scientific Name | Common Name | Spacing | Grouping | Condition | | |
| DRB: | 5 | | | | | | |
| | Anemone virginiana | Thimbleweed | 10" | 3-9 | Plug | | |
| | Aquilegia conadensis | Columbine | 12" | 3-9 | Plug | | |
| | Aralia racemosa | Spikenard | 36" | 3-9 | Quart | | |
| | Componula omericana | Tall Bellflower | 12" | 5-9 | Plug | | |

| | Componula americana | Tall Bellflower | 12" | 5-9 | Plug |
|----|----------------------------|------------------------|-----|------|------|
| | Eurybio macrophylla | Big-leaved Aster | 12" | 5-9 | Plug |
| | Eutrochium purpureum | Sweet Joe Pye Weed | 18" | 5-9 | Plug |
| | Geranium maculatum | Wild Geranium | 8" | 5-13 | Plug |
| | Helianthus divaricatus | Woodland Sunflower | 12" | 5-9 | Plug |
| | Heuchera americana | Alum Root | 12" | 5-9 | Plug |
| | Maianthemum racemosum | Solomon's Plume | 12" | 5-9 | Plug |
| | Mitella diphylla | Bishop's cap | 8" | 5-9 | Plug |
| | Solidago caesia | Blue Stemmed Goldenrod | 12" | 3-9 | Plug |
| | Solidago flexicaulis | Zigzag Golden rod | 12" | 5-9 | Plug |
| | Symphyotrichum cordifolium | Heart-leaved Aster | 12" | 3-9 | Plug |
| AM | INO ID E5 | | | | |
| | Corex blanda | Common Wood Sedge | 12" | 5-11 | Plug |
| | Corex eburneo | Ivory Sedge | 8" | 3-9 | Plug |
| | Carex pensylvanica | Pennsylvania Sedge | 6" | 7-13 | Plug |
| | Carex alantagineg | Plantain-leafed Sedge | 10" | 7-13 | Plug |

Long Beaked Sedge



KEY #4 PART SHADE ECONOMY GARDEN

Corex sprengeli

This garden area will be located behind the existing yew shrubs and be a medium height, creating a beautiful backdrop in an area that is only grass. This will be a less diverse mix, with reliable perennia being planted in mass to add lots of color and seasonal interest to the building entrance.


| | KEY #4 - PART SHADE ECONOMY GARDEN | | | | | |
|-------|------------------------------------|------------------------|---------|----------|-----------|--|
| Qty | Scientific Name | Common Name | Spacing | Grouping | Condition | |
| FORBS | | | | | | |
| | Aquilegia canadensis | Columbine | 12" | 3-9 | Plug | |
| | Echinacea purpurea | Purple Coneflower | 12" | 5-11 | Plug | |
| | Helianthus divaricatus | Woodland Sunflower | 12" | 5-9 | Plug | |
| | Penstemon digitalis | Foxglove Beardtongue | 10" | 5-9 | Plug | |
| | Pycnanthemum virginianum | Mountain Mint | 12" | 5-9 | Plug | |
| | Rudbeckia fulgida | Orange Coneflower | 12" | 3-9 | Plug | |
| | Solidago caesia | Blue Stemmed Goldenrod | 12" | 3-9 | Plug | |
| | Symphyotrichum cordifolium | Heart-leaved Aster | 12" | 3-9 | Plug | |
| GRAMI | NOIDES | | | | | |
| | Carex sprengelii | Long Beaked Sedge | 12" | 5-11 | Plug | |
| | Elymus hystrix | Bottlebrush Grass | 12" | 5-11 | Plug | |
| SHRUB | 5 | | | | | |
| | Diervilla Ionicera | Bush Honeysuckle | 36" | 5-11 | Plug | |



KEY #5 GRASS-FOCUSED PRAIRIE GARDEN

This garden area will be planted in a naturalistic manner, where perennial plants are planted in smaller, more irregular groups, among a base matrix of native grasses. This is a 'prairie style' garden and is meant to look intentional, yet naturalistic, and lower-maintenance than block-style planting.

| KEY #5 - GRASS-FOCUSED PRAIRIE GARDEN | | | | | | |
|---------------------------------------|-------------------------------|--|---------|----------|-----------|--|
| Qty | Scientific Name | Common Name | Spacing | Grouping | Condition | |
| FORBS | p | | | | | |
| | Aquilegia canadensis | Columbine | 12" | 3-9 | Plug | |
| | Asclepias tuberosa | Butterfly Weed | 10" | 3-7 | Plug | |
| | Campanula rotundifolia | Harebell | 8" | 3-7 | Plug | |
| | Coreopsis lanceolata | Sand Tickseed | 12" | 3-7 | Plug | |
| | Dalea purpurea | Purple Prairie Clover | 10" | 5-9 | Plug | |
| | Echinacea pallida | Pale Purple Coneflower | 10" | 7-13 | Plug | |
| | Liatris aspera | Rough Blazing Star | 10" | 5-9 | Plug | |
| | Lupinus perennis | Wild Lupine | 12" | 5-9 | Plug | |
| | Monarda punctata | Dotted Horsemint | 12" | 5-10 | Plug | |
| | Solidago speciosa | Showy Goldenrod | 12" | 5-9 | Plug | |
| | Symphyotrichum oolentangiense | Sky Blue Aster | 12" | 3-7 | Plug | |
| GRAMI | NOIDES | | | | | |
| | Bouteloua curtipendula | Sideoats Grama | 12" | 5-9 | Plug | |
| | Eragrostis spectabilis | Purple Love Grass | 10" | 5-9 | Plug | |
| | Schizachyrium scoparium | Little Bluestem | 12" | 5-11 | Plug | |
| | | The constrainty increases of the second s | | 111 A 17 | | |



KEY #7 EXISTING GARDEN SUPPLEMENTARY PLANTINGS

This plant list will be used to supplement existing garden beds, and add more color, texture, and seasonal interest. Reliable, long-lived species will be chosen to help fill out existing garden areas. Surplus species from other planting areas will also be used in these locations

| Qty | Scientific Name | Common Name | Spacing | Grouping | Condition |
|-------|-------------------------------|-------------------|---------|----------|-----------|
| FORBS | | | | | |
| | Asclepias tuberosa | Butterfly Weed | 10" | 3-7 | Plug |
| | Coreopsis lanceolata | Sand Tickseed | 12" | 3-7 | Plug |
| | Echinacea purpurea | Purple Coneflower | 12" | 5-11 | Plug |
| | Symphyotrichum oolentangiense | Sky Blue Aster | 12" | 3-7 | Plug |

KEY #8 BUTTERFLY GARDEN

| Qty | Scientific Name | Common Name | Spacing | Grouping | Condition |
|-------|----------------------------|--------------------|---------|----------|-----------|
| FORBS | | | | | |
| | Achillea millefolium | Yarrow | 12" | 5-9 | Plug |
| | Agastache foeniculum | Anise Hyssop | 12" | 5-9 | Plug |
| | Asclepias syriaca | Common Milkweed | 12" | 3-9 | Plug |
| | Asclepias tuberosa | Butterfly Weed | 10" | 3-7 | Plug |
| | Coreopsis lanceolata | Sand Tickseed | 12" | 3-7 | Plug |
| | Echinacea purpurea | Purple Coneflower | 12" | 5-11 | Plug |
| | Liatris aspera | Rough Blazing Star | 10" | 5-9 | Plug |
| | Lupinus perennis | Wild Lupine | 12" | 5-9 | Plug |
| | Monarda fistulosa | Wild Bergamot | 12" | 5-11 | Plug |
| | Monarda punctata | Dotted Horsemint | 12" | 5-10 | Plug |
| | Solidago rigida | Stiff Goldenrod | 12" | 7-11 | Plug |
| | Symphyotrichum cordifolium | Heart-leaved Aster | 12" | 3-9 | Plug |
| GRAMI | NOIDES | | | | |
| | Schizachyrium scoparium | Little Bluestem | 12" | 5-11 | Plug |





KEY #6 DUNE GARDEN

This garden area will be planted using primarily dune grass (minimum 70%) with low-profile forbs sprinkled throughout. This planting will mimic a natural dune community, in a stylized manner.

| KEY #6 - DUNE GARDEN | | | | | |
|----------------------|-------------------------------|------------------------|------------------|----------|-----------|
| Qty | Scientific Name | Common Name | Spacing | Grouping | Condition |
| FORBS | | | | | |
| | Asclepias tuberosa | Butterfly Weed | 10" | 3-7 | Plug |
| | Campanula rotundifolia | Harebell | 8" | 3-7 | Plug |
| | Coreopsis lanceolata | Sand Tickseed | 12" | 3-7 | Plug |
| | Dalea purpurea | Purple Prairie Clover | 10 ^{ee} | 5-9 | Plug |
| | Echinacea pallida | Pale Purple Coneflower | 10" | 7-13 | Plug |
| | Monarda punctata | Dotted Horsemint | 12" | 5-10 | Plug |
| | Rudbeckia hirta | Black Eyed Susan | 10" | 7-13 | Plug |
| | Symphyotrichum oolentangiense | Sky Blue Aster | 12" | 3-7 | Plug |
| GRAMI | NOIDES | | | | |
| | Ammophila breviligulata | American Beachgrass | 12" | 20-50 | Bare Root |



NOTES:

- 1) PLANT LISTS ARE SUBJECT TO CHANGE BASED ON AVAILABILITY AT TIME OF PLANTING.
- 2) IMAGES ARE CHARACTER REPRESENTATIONS OF PLANTING AREAS AND ARE NOT AN EXACT DEPICTION OF WHAT THE NEW PLANTING AREAS OR PROPOSED FEATURES. WILL LOOK LIKE

This planting area will feature species that are critical in supporting butterfly populations. Key species include milkweed, lupine, and species which provide nectar throughout the season.



PO Box 140021, Grand Rapids, MI 49514 **p** (616) 717-0656 **e** info@nativedgeco.com

NATIVE LANDSCAPE DESIGN

AWA COUNTY STRATEGIC IMPACT OTT OF DEPT

PREPARED FOR:

Ottawa County 12220 Fillmore St, West Olive, MI 49460

| # | DATE | ISSUE / REVISION |
|---|---------|-------------------------|
| 1 | 3/31/23 | Concept Development |
| 2 | 5/5/23 | Schematic Design |
| | | |
| | | |
| | | |
| | | |
| | | |
| | | |

SEAL

DATE: 7/21/23

PROJECT No.: NE23703

ISSUE / REVISION: 2

SCALE: NA

SHEET TITLE

PLANT LISTS

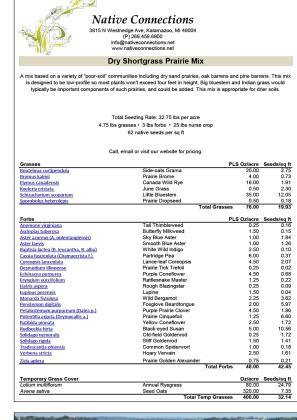
SHEET

C3

SHEET No. 3 OF 9

KEY #9 PRAIRIE RESTORATION

This area will feature a low-profile dry prairie, installed as a native seed mix. A seed mix prairie area will take longer to reach maturity, but will be extremely low maintenance once established. This will be a good example of an alternative to lawn, which provides an incredible amount of ecosystem services.





KEY #10 ECO GRASS

This area replaces water-intensive turf grass with low maintenance 'eco grass'. Eco grass is a mix of native and non-native fescues which have a deeper root system than traditional lawn grass, making hem more drought resistant, and do not need to be regularly mown.



KEY #11 TURF GRASS GATHERING AREAS

The turf grass gathering areas are existing areas of lawn that will be retained in order to allow visitors and Ottawa County staff access and enjoy the new garden spaces. These areas will be defined by the new garden areas and can have tables and chairs or picnic tables installed to provide a variety of seating and gathering areas in the main focal point of the Fillmore Complex.

NOTES:

- 1) PLANT LISTS ARE SUBJECT TO CHANGE BASED ON AVAILABILITY AT TIME OF PLANTING. 2) IMAGES ARE CHARACTER REPRESENTATIONS OF PLANTING AREAS AND
- ARE NOT AN EXACT DEPICTION OF WHAT THE NEW PLANTING AREAS OR PROPOSED FEATURES. WILL LOOK LIKE



PO Box 140021, Grand Rapids, MI 49514 p (616) 717-0656 e info@nativedgeco.com

OTTAWA COUNTY OF STRATEGIC IMPACT NATIVE LANDSCAPE DESIGN DEPT. **PREPARED FOR:** Ottawa County

12220 Fillmore St, West Olive, MI 49460

| # | DATE | ISSUE / REVISION |
|---|---------|---------------------|
| 1 | 3/31/23 | Concept Development |
| 2 | 5/5/23 | Schematic Design |
| | | |
| | | |
| | | |
| | | |
| | | |
| | | |

SEAL

DATE: 7/21/23

PROJECT No.: NE23703

ISSUE / REVISION: 2 SCALE: NA

SHEET TITLE

SHEET

PLANT LISTS & DETAILS

C4

SHEET No. 4

OF 4

YARROW Achillea millefolium



SPIKENARD Aralia racemosa



SIDEOATS GRAMA Bouteloua curtipendula



ANISE HYSSOP Agastace foeniculum



COMMON MILKWEED Asclepias syriaca



TALL BELLFLOWER Campanula americana



AMERICAN BEACHGRASS Ammophila breviligulata



BUTTERFLYWEED Asclepias tuberosa



HAREBELL Campanula rotundifolia



THIMBLEWEED Anemone virginiana



BLUE WILD INDIGO Baptisia australis



COMMON WOOD SEDGE Carex blanda



COLUMBINE



CREAM WILD INDIGO Baptisia bracteata



IVORY SEDGE





PO Box 140021, Grand Rapids, MI 49514 p (616) 717-0656 e info@nativedgeco.com

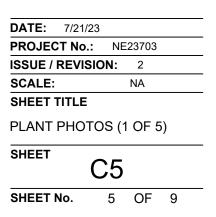
NATIVE LANDSCAPE DESIGN

AWA COUNTY STRATEGIC IMPACI OTTO DEPT

PREPARED FOR: Ottawa County

12220 Fillmore St, West Olive, MI 49460

| # | DATE | ISSUE / REVISION |
|-----|---------|-------------------------|
| 1 | 3/31/23 | Concept Development |
| _2_ | 5/5/23 | Schematic Design |
| | | |
| | | |
| | | |
| | | |
| | | |
| | | |
| | | |



PENNSYLVANIA SEDGE Carex pensylvanica



HAYSCENTED FERN Dennstaedtia punctilobula



PURPLE LOVE GRASS Eragrostis spectabilis



PLANTAIN-LEAVED SEDGE Carex plantaginea



EASTERN WOOD FERN Dryopteris marginalis



BIG-LEAVED ASTER Eurybia macrophylla



LONG BEAKED SEDGE Carex sprengelii



PALE PURPLE CONEFLOWER Echinacea pallida



SWEET JOE PYE WEED Eutrochium purpureum



SAND TICKSEED Coreopsis lanceolata



PURPLE CONEFLOWER Echinacea purpurea



WILD GERANIUM Geranium maculatum



Dalea purpurea



BOTTLEBRUSH GRASS Elymus hystrix



Helianthus divaricatus



PURPLE PRAIRIE CLOVER

WOODLAND SUNFLOWER




PO Box 140021, Grand Rapids, MI 49514 p (616) 717-0656 e info@nativedgeco.com

NATIVE LANDSCAPE DESIGN

AWA COUNTY STRATEGIC IMPACT OTT, OF (DEPT.

PREPARED FOR:

Ottawa County 12220 Fillmore St, West Olive, MI 49460



| DATE: 7/21/23 | 3 | | |
|-----------------------|--------|--|--|
| PROJECT No.: NE23703 | | | |
| SSUE / REVISION: 2 | | | |
| SCALE: | NA | | |
| SHEET TITLE | | | |
| PLANT PHOTOS (2 OF 5) | | | |
| с6 | | | |
| SHEET No. | 6 OF 9 | | |

ALUM ROOT Heuchera americana



DOTTED HORSEMINT Monarda punctata



WILD PETUNIA Ruellia humilis



ROUGH BLAZING STAR Liatris aspera



FOXGLOVE BEARDTONGUE Penstemon digitalis



LITTLE BLUESTEM Schizachyrium scoparium



WILD LUPINE Lupinus perennis



PRAIRIE PHLOX Phlox pilosa



BLUE STEMMED GOLDENROD Solidago caesia



SOLOMON'S PLUME Maianthemum racemosum



MOUNTAIN MINT Pycnanthemum virginianum



ZIGZAG GOLDENROD Solidago flexicaulis



WILD BERGAMOT Monarda fistulosa



ORANGE CONEFLOWER Rudbeckia fulgida



STIFF GOLDENROD Solidago rigida





PO Box 140021, Grand Rapids, MI 49514 **p** (616) 717-0656 **e** info@nativedgeco.com

NATIVE LANDSCAPE DESIGN

-AWA COUNTY STRATEGIC IMPACT OTT OF DEPT

PREPARED FOR:

Ottawa County 12220 Fillmore St, West Olive, MI 49460

| # | DATE | ISSUE / REVISION |
|-----|---------|-------------------------|
| 1 | 3/31/23 | Concept Development |
| _2_ | 5/5/23 | Schematic Design |
| | | |
| | | |
| | | |
| | | |
| | | |
| | | |

| DATE: 7/21/23 | | | |
|-----------------------|-----|--------|---|
| PROJECT No.: | N | E23703 | |
| ISSUE / REVISIO | ON: | 2 | |
| SCALE: NA | | | |
| SHEET TITLE | | | |
| PLANT PHOTOS (3 OF 5) | | | |
| SHEET C7 | | | |
| SHEET No. | 7 | OF | 9 |

SHOWY GOLDENROD Solidago speciosa



SERVICEBERRY Amelanchier laevis



BLACK CHERRY Prunus serotina



PRAIRIE DROPSEED Sporobolus heterolepis



AMERICAN HORNBEAM Carpinus caroliniana



BLACK CHOKEBERRY Aronia melanocarpa



HEART LEAVED ASTER Symphyotrichum cordifolium



WITCH-HAZEL Hamameils virginiana



BUSH HONEYSUCKLE Diervilla lonicera



PRAIRIE HEART LEAVED ASTER Symphyotrichum oolentangiense

WHITE SPRUCE Picea glauca



SHRUBBY ST JOHNS WORT Hypericum prolificum



RED MAPLE Acer rubrum



WHITE PINE Pinus strobus



BAYBERRY Myrica pensylvanica








PO Box 140021, Grand Rapids, MI 49514 **p** (616) 717-0656 **e** info@nativedgeco.com

NATIVE LANDSCAPE DESIGN

AWA COUNTY STRATEGIC IMPACT OTT OF DEPT

PREPARED FOR: Ottawa County

12220 Fillmore St, West Olive, MI 49460



| DATE: 7/21/23 | 3 | | |
|-----------------------|---------|--|--|
| PROJECT No.: | NE23703 | | |
| SSUE / REVISION: 2 | | | |
| SCALE: NA | | | |
| SHEET TITLE | | | |
| PLANT PHOTOS (4 OF 5) | | | |
| с8 | | | |
| | 50 | | |
| SHEET No. | 8 OF 9 | | |

SAND CHERRY Prunus pumila



NANNYBERRY Viburnum lentago



CHOKE CHERRY Prunus virginiana



FRAGRANT SUMAC Rhus aromatica



AMERICAN BLADDERNUT Staphylea trifolia



Viburnum dentatum



NOTES:

1) PHOTOS REPRESENT SPECIES LISTED IN THE PLANT TABLES. ADDITIONAL SPECIES MAY BE USED ON THIS PROJECT, AND SOME SELECTED SPECIES MAY BE OMITTED BASED ON AVAILABILITY DURING MATERIAL ORDERING.

ARROWWOOD VIBURNUM





PO Box 140021, Grand Rapids, MI 49514 p (616) 717-0656 e info@nativedgeco.com

NATIVE LANDSCAPE DESIGN

OTTAWA COUNTY OF STRATEGIC IMPACT DEPT.

PREPARED FOR: Ottawa County 12220 Fillmore St,

West Olive, MI 49460 # DATE ISSUE / REVISION 1 3/31/23 Concept Development 2 5/5/23 Schematic Design

SEAL

DATE: 7/21/23

PROJECT No.: NE23703 **ISSUE / REVISION:** 2

PLANT PHOTOS (5 OF 5)

C9

NA

9 OF 9

SHEET TITLE

SCALE:

SHEET

SHEET No.